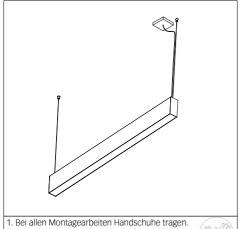
lightnet

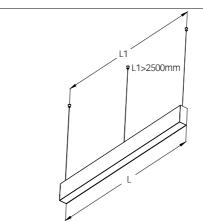
Lightnet GmbH Zollstockgürtel 65 50969 Köln / Germany Tel.: +49 (0) 221 22 25 26-0 E-Mail: info@lightnet.de www.lightnet.de

MATRIC G6/R6 | SYSTEM 81MM SUSPENDED

1. MONTAGE UND INSTALLATION | MOUNTING AND INSTALLATION:



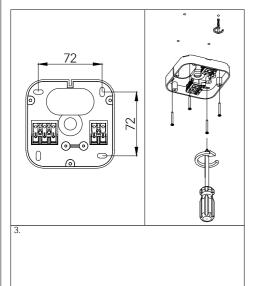
Use gloves when handling the fixture.

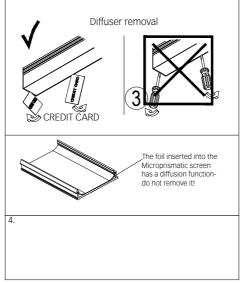


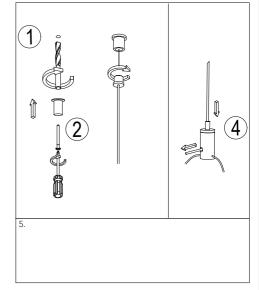
2. Montageöffnungen

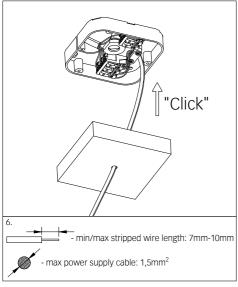
Opal/Microprismatic		Louvre	
L[mm]	L1[mm]	L[mm]	L1[mm]
890	870	1005	985
1182	1162	1256	1236
1475	1455	1507	1487
1765	1745	1757	1737
2055	2035	2008	1988

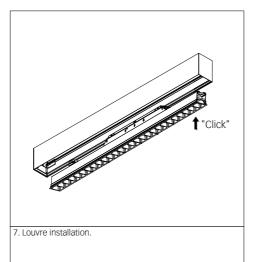












IMPORTANT:

- -all sections must be suspended individually and perfectly levelled (horizontally and vertically) before connecting them together - this is crucial
- -all suspension cords must be positioned perfectly vertical
- -all suspension cords must be tensioned with the same strength
- -if these conditions are not satisfied then the different parts will settle to different levels and work against one another.
- 8. Maximum current load allowed to through-wiring is 13A. Non-user replaceable light source.